



About DynaTech

Unified Purpose, Shared Journey

DynaTech Systems stands out as a comprehensive and flexible solution for businesses looking to leverage technology to drive growth and innovation.

As thought leaders in digital transformation, we deliver cutting-edge solutions and industry best practices. From consulting and proof of concept to end-to-end implementation and custom solutions, our expertise ensures your success.











150+

Projects

100+

Happy Clients

350+

Expert Minds

DynaTech | Systems

What Sets Us Apart

DynaTech's Competitive Advantage



Global Work Experience (USA, Europe, Asia) for seamless rollouts



Successful Deployment of 150+ Microsoft Dynamics Projects



A single-stop shop for all of Microsoft's Business Applications



In-house QA Teams to ensure Information and Data Security



Empowering businesses in Manufacturing, Retail, Education, and more



Strategic Approach
Resulting in Quick
Turnaround & Solutioning





Microsoft Cloud Capabilities



Microsoft Azure



Azure Infra



Azure Services





Logic Apps



Service Bus



Functions



Event Grid

Data Lake



Management



Data Factory



Synapse **Analytics**



Load Testing



Microsoft Dynamics 365



Marketing



Sales



Finance

Customer

Service



Supply Chain Management

Field

Service

Customer

Insights



Commerce



Project



Human **Operations** Resources



Finance & SCM



Copilot



Power Platform



Power Pages



Power BI



Power Apps



Power Automate



Copilot **Studio**



Dataverse



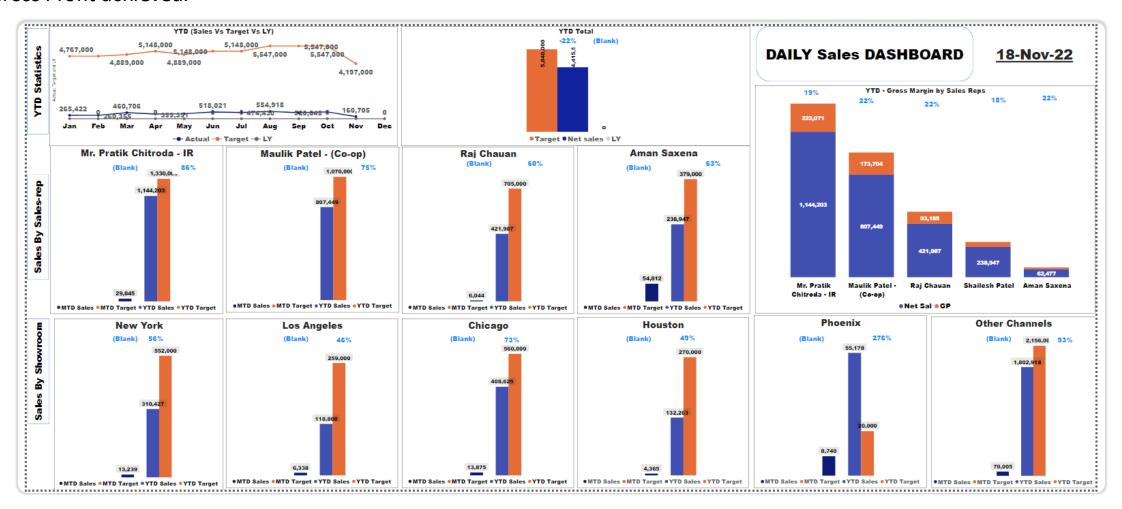
Builder



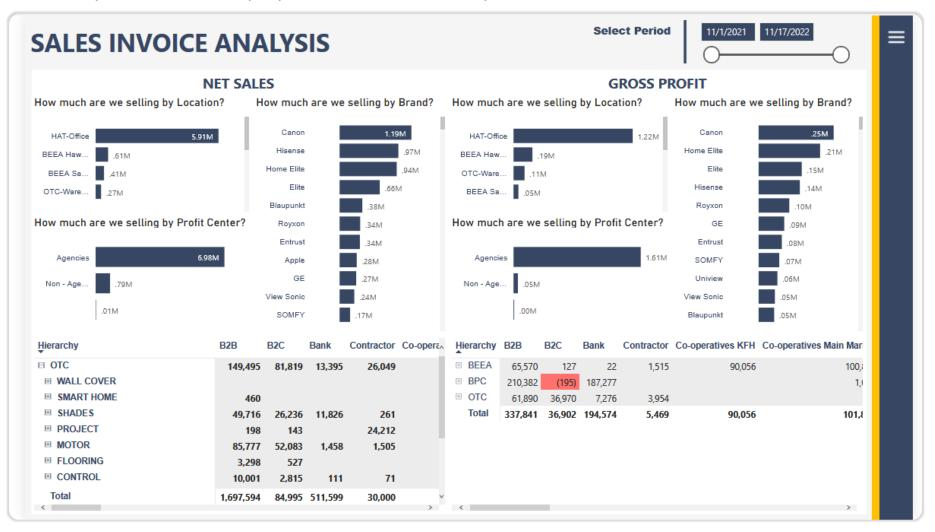
Business Intelligence (BI) for D365



Daily Sales Dashboard, which gives a detailed view of Sales targets achieved by an individual sales representative for a specific region. Integrating Power BI with D365 helps the management to analyze Total net sales and what are the Gross margin and Gross Profit achieved.



This report shows all the sales invoices, which helps the viewer analyze total net sales and gross profit. It also helps the viewer analyze how much the product is sold by a particular brand and by location.

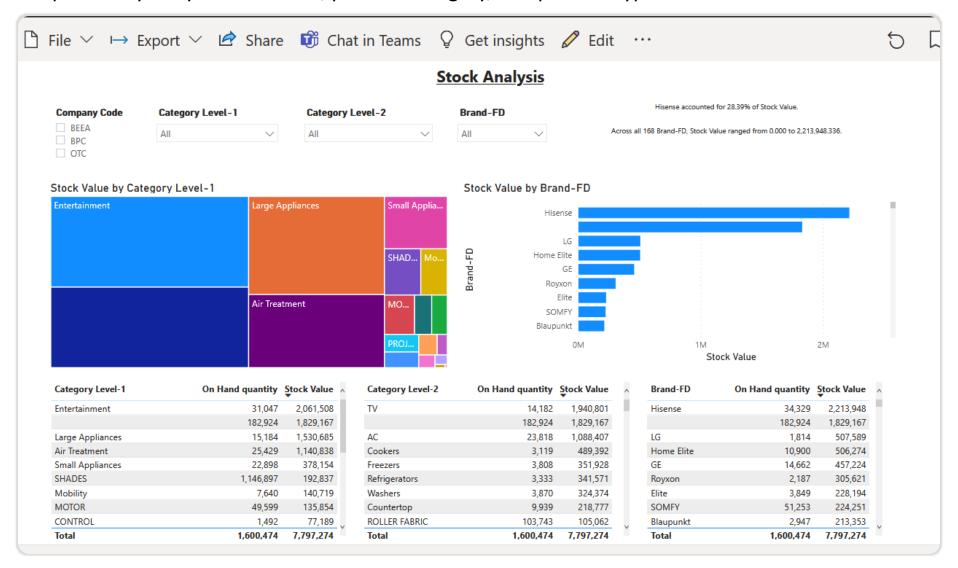


This shipping performance order report helps to analyze the percentage of total orders shipped on time and orders that have been delayed.





Power BI Stock report analysis by business unit, product category, and product type.

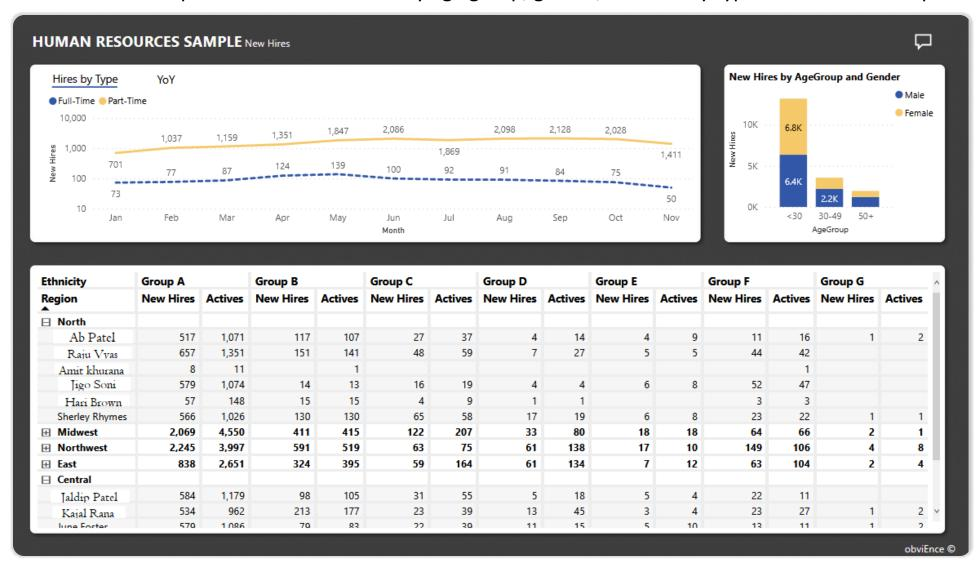





Slow-moving and non-moving inventory analysis by quantity, business unit, and valuation.



Human Resources Power BI reports to track new hires by age group, gender, and hire by type like full-time and part-time.





Want to know more?

Contact Us!

DynaTech Systems has proudly served clients seeking advanced tech solutions across the globe with top-notch precision and excellence.

Locations

USA, Canada, UK, India

Phone

+1 844 787 3365



Mail Us

sales@dynatechconsultancy.com



Visit Our Website

www.dynatechconsultancy.com